



Colchester Middle School School Report

November 15, 2016

Michele Cote - Principal Dovid Yagoda - Assistant Principal

Julie Tanguay - Special Services Director

Enrollment

Grade Level	Students	Classrooms	Average class size
Grade 6	155 students	6 classrooms	26
Grade 7	146 students	6 classrooms	25
Grade 8	152 students	6 classrooms	26
Total*	453 students	18 classrooms	

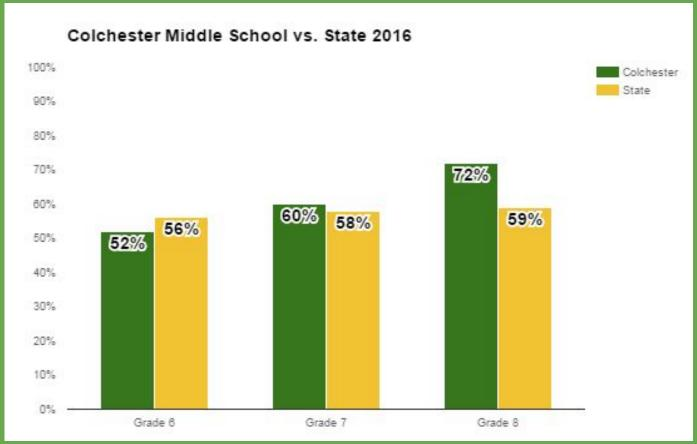
^{*}Included in this total are 11 students who participate in the Infinity program.

Demographics

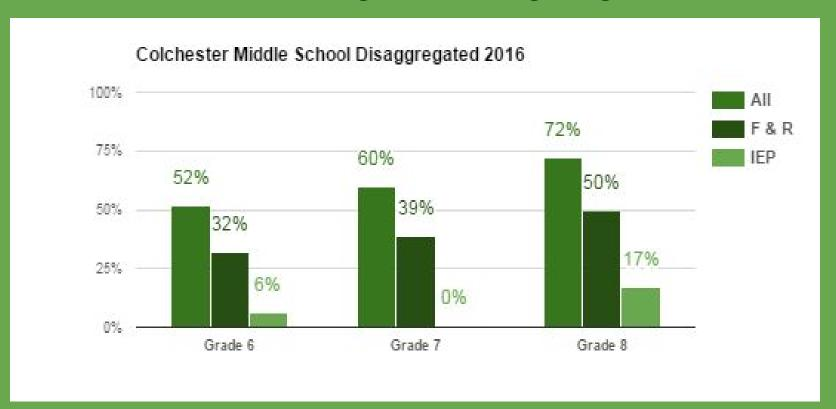
Demographic	Number of students in each demographic	Percentage of total student population
Students receiving Special Education instruction/504 accommodations	98	22%
Students qualifying for subsidized meals	127	28%
English Language Learners	7	2%

SBAC Scores: English Language Arts

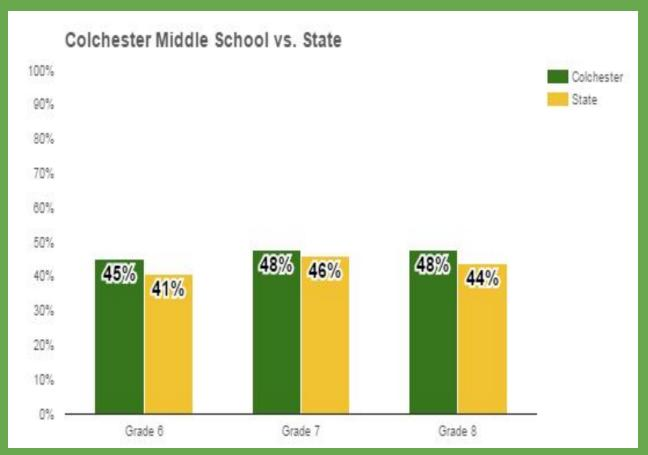





SBAC Scores: English Language Arts

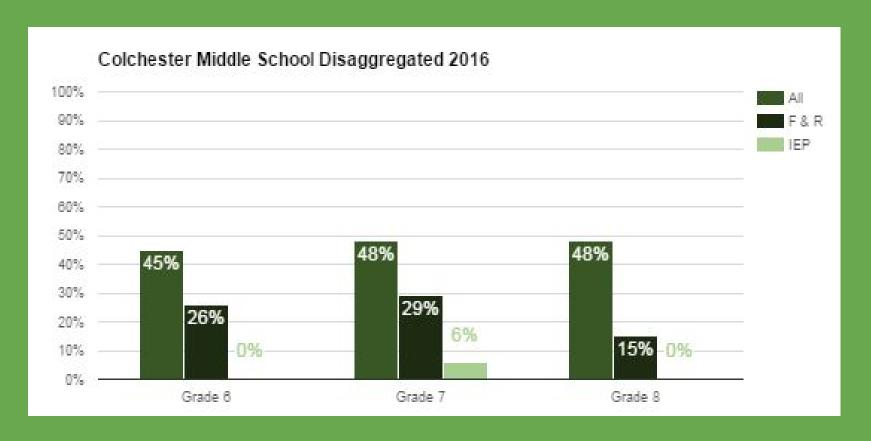


SBAC Scores: Math

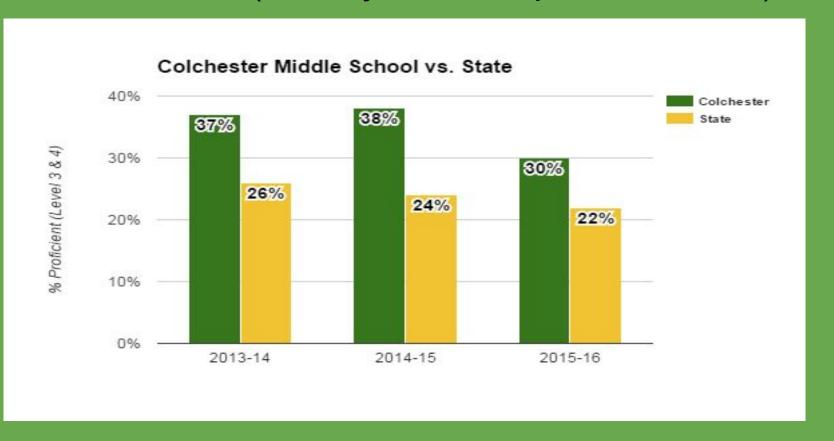




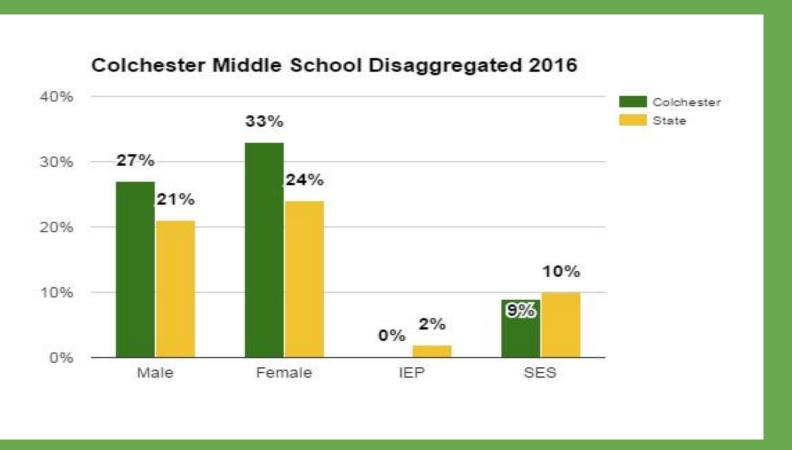
SBAC Scores: Math



NECAP Science (last 3 years compared to state)



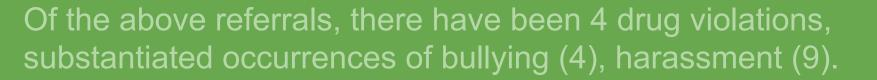
Science NECAP



Behavior Referrals

Teacher referrals - 317

- Class disruption 81(26%)
- Insubordination 16 (5%)
- Inappropriate language, behavior, gesture 186 (59%)



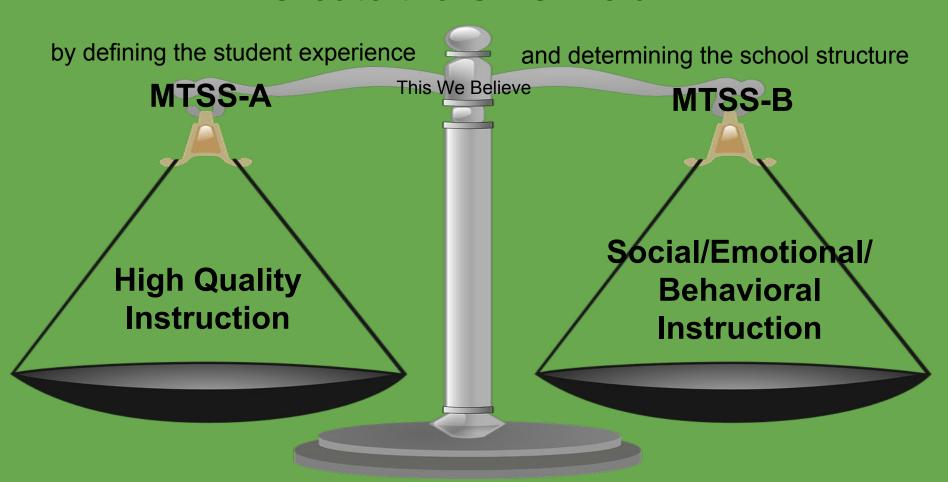
Self referrals - 264



Our Colchester Middle School Mission is to create an environment that is...

Developmentally Responsive Challenging Lempowerim (Equitable for Al

Create the CMS Vision



In partnership with



the Tarrant Institute for Innovative Education

This years' focus is on...

MTSS-A (Academic)

Assessment, Grading and Reporting


Learning Targets

Student Led

Conferences

Technology Integration

Enrichment







MTSS-B (Social/Emotional)



Teaming

This We Believe

Teacher Advisory

Developmental Design

Restorative Justice Exploration



Thank you!



